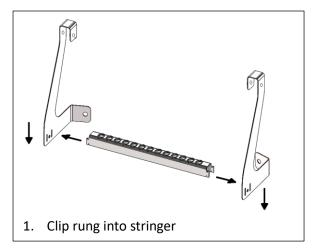
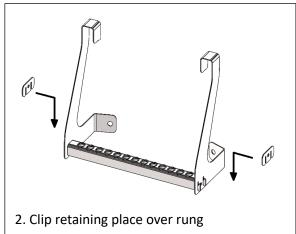


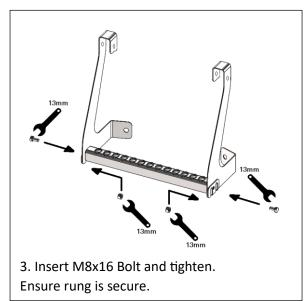


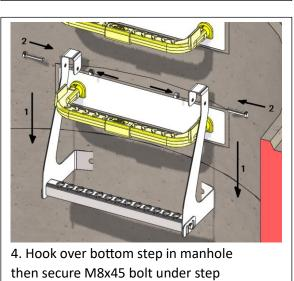
Assembly instructions

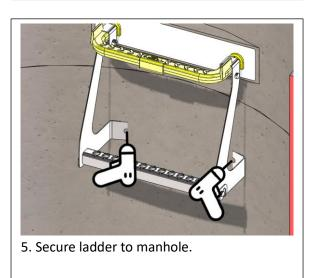
SL101 - Manhole base ladder single rung












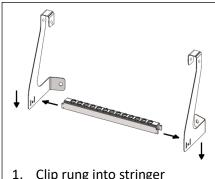


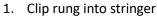


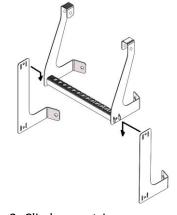


Assembly instructions

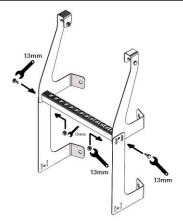
SL102 - Manhole base ladder double rung



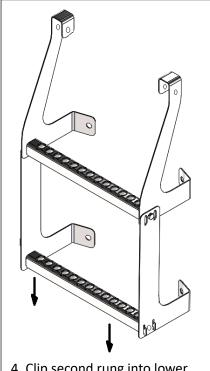




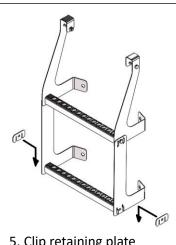
2. Clip lower stringers over end of rung



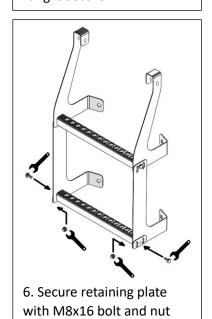
3. Secure stringers with M8x16 bolt and nut. Ensure rung is secure.

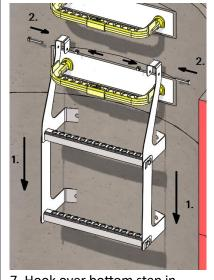


4. Clip second rung into lower stringers

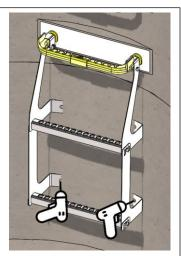


5. Clip retaining plate over lower rung





7. Hook over bottom step in manhole



8. Secure ladder to manhole. Do not add additional rungs.

